
# **2SB SERIES SPDT 75 OHM SWITCH** DC-3 GHz MINI SMB







The 2SB Series features Mini SMB connectors and a frequency range of DC to 3 GHz.

This series is available with fail-safe functions. Please contact the factory for latching self cut-off and pulse latching design availability.

Weight (max.): **RF Impedance: Operating Temperature: Operating Life:** Switching Sequence:

2 oz 75 ohms nominal -25°C to +65°C ambient 1,000,000 cycles min. Break Before Make

#### SPECIFICATIONS

Frequency	VSWR (max.)	Insertion Loss (dB max.)	Isolation (dB min.)
DC-1 GHz	1.10	0.15	90
1-2 GHz	1.15	0.20	85
2-3 GHz	1.20	0.30	80

Actuator Current (typical)	12Vdc	15 Vdc	24 Vdc	28Vdc
Fail-safe	210mA	170mA	110mA	95mA
* If reduced coil current is required, please contact Factory.				
Position		NO	NC	L stables
FUSILIOI		NO	NO	Latching

#### AVAILABLE OPTIONS

AVAILABLE OPTIONS			ADDITIONAL OPTIONS
OPTION 3 VOLTAGE	OPTION 4 ACTUATOR	OPTION 5 POLARITY	OPTION 7 STANDARD OPTIONS
1 - 12 Vdc           2 - 28 Vdc         A-           3 - 15 Vdc         B-           5 - Other         C -           6 - 24 Vdc         D -           7 - 5 Vdc         A-	Fail-safe Standard Diodes Indicators Diodes, Indicators	1 - Negative         2 - Positive         3 - Not Applicable         OPTION 6 TERMINALS         1 - Solder Terminals         3 - Other (Specify)         4 - Sub Miniature D-Shell Connector	<ol> <li>Moisture Seal</li> <li>High Temperature (125° C)</li> <li>Moisture Seal &amp; High Temperature (125° C)</li> </ol>

Please Note: Schematics may include optional Indicator Contacts. If your Actuator Option does not include Indicator Contacts, omit them from the schematic.

For "Additional Options" please contact Factory for part number

# 2SB

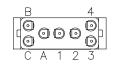
Option 2	<b>Option 3</b>	Option 4	Option 5	<b>Option 6</b>
Series	Voltage	Actuator	Polarity	Terminals

High quality microwave and millimeter wave components and subsystems. Visit Ducommun RF Products online at www.ducommun.com or contact us at 310.513.7200. All specifications are subject to change without notice.



2SB SERIES SPDT 75 OHM SWITCH DC-3 GHz ◆ MINI SMB

## **TOP VIEW**



Actual markings will reflect terminal functions, not letter or number designation as shown above.

	DC TERMINAL FUNCT	IONS	
	FAILSAFE		
PIN	A, C	B, D	
1	N/A	N/A	
2	N/A	N/A	
3	AV	AV-	
4	AV	AV+	

	SCHEMATICS	
Pages 132–137		
	S1, S2	S3

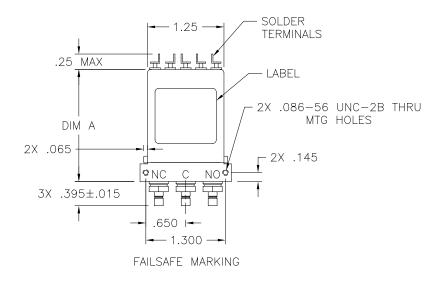
INDICATORS				
PIN	А	В	С	
	COM	1 or N/C	2 or N/O	

See Page 158 for Legend of Terms and tolerances See Page 138 for Logic & BCD Truth Table

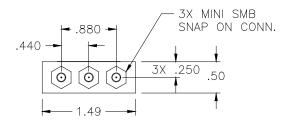
AVAILABLE OPTIONS*	OUTLINE DRAWING DIMENSION "A"	
A, B, C, D	1.90	

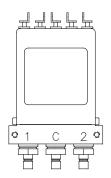
\* Consult factory for Dimension "A" when multi-pin connector is desired.

### **FRONT VIEW**









LATCHING MARKING

High quality microwave and millimeter wave components and subsystems. Visit Ducommun RF Products online at www.ducommun.com or contact us at 310.513.7200. All specifications are subject to change without notice.